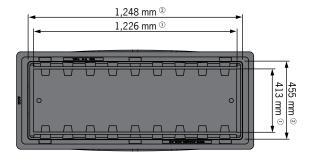
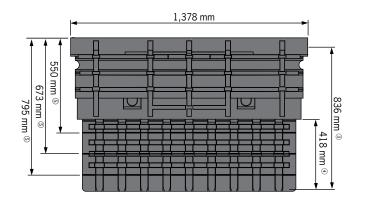
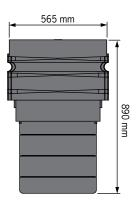
Type 8 polyethylene cable pit

Cable pit







- Key

 1) Clear working dimension at pit base
 2) Clear working dimension at pit opening
 3) Clear working dimension beneath rebate
 4) Clear working dimension beneath riser cut off point
 5) Height above retrorib

Type 8 polyethylene cable pit

Cable pit and riser

Description	Part	Depth	Weight
	No	mm	kg
Type 8 polyethylene pit	75019	890	42.0

Compatible lids and access covers

Description	Part	Weight kg	
	No	cover ²	total
Cement concrete 2-part lid (AS 3996 Cl A) - Blank 13	75010	33	69
Cement concrete 2-part lid (AS 3996 CI A) - Communications 13	75011	33	69
Cement concrete 2-part lid (AS 3996 Cl A) - Electricity 13	75012	33	69
Steel 2-part lid (AS 3996 CI B) 14	76820	15	31
Steel 2-part lid (AS 3996 CI C) 14	custom	-	-
Steel PowerLok 2-part lid (AS 3996 CI B) 14	76830	20	41
Steel PowerLok 2-part lid (AS 3996 CI C) 14	custom	-	-
Steel Urbanfil 2-part recessed cover (AS 3996 Cl B) ¹	82567	13	39
Steel Pavermate 2-part recessed cover (AS 3996 CI B) ¹	82373	15	41
Ductile iron Rhinocast 2-part recessed cover (AS 3996 Cl B) $^{\rm 1}$	85433	30	91
Ductile iron Rhinocast 2-part solid top cover (AS 3996 Cl B) ¹	86853	28	89

- 1. Refer to ACO Cablemate literature for details
- 2. Lifting weight kg 3. Lid dimension: 651 x 499 x 50 (mm) 4. Lid dimension: 655 x 500 x 48 (mm)

Specifications

General

The cable pit shall be ACO Cablemate Type 8 with lid/access cover* (see below) as manufactured by ACO Pty Ltd. or equal approved.

Materials

The pit body shall be manufactured from polyethylene with:

Electrical resistivity $1 \times 10^{16} \Omega / sq$ Flexural strength: 15MPa 0.31% Water absorption Frost proof Salt proof Dilute acid and alkali resistant Surface burn characteristics of the material shall comply with UL 723 IP ratings up to IP4X (AS 60529) enclosure protection against ingress

Polyethylene moulded pits feature a ribbed construction for strength and durability. The nominal clear opening shall be 1248mm x 455mm. Units shall be manufactured with a clear depth of 836mm.

Lid/Access cover

The pit shall be covered with a cement concrete lid*, steel lid*, Urbanfil/ Pavermate access cover*, Rhinocast access cover* - see table for compatible options.

Installation

The cable pit shall be installed in accordance with the manufacturer's installation instructions and recommendations.

* delete as applicable

ACO Limited New Zealand Ph: 0800 448 080

www.aconz.co.nz sales@aconz.co.nz



© September 2022 ACO Limited. All reasonable care has been taken in compiling the information in this document. All recommendations and suggestions on the use of ACO products are made without guarantee since the conditions of use are beyond the control of the company. It is the customer's responsibility to ensure that each product is fit for its intended purpose and that the actual conditions are suitable. ACO Limited, pursues a policy of continuous product development and reserves the right to amend specifications without notice.